PARKWAY

INSPIRED BY OPPORTUNITY.

DEFINED BY COMMUNITY.

1850 Parkway Place, Marietta, GA



THE SIMPSON ORGANIZATION



Discover a New On-Site Experience

Ascending 12 stories above I-75 at the 120-loop interchange, Parkway anchors a business community at the entrance to Marietta's Green Tech Corridor and metro-Atlanta's northern hubs. Recently completed capital improvements including a modernized lobby and new amenity zone addition, Parkway features an enhanced workday experience.

RECENT IMPROVEMENTS



LOBBY MODERNIZATION



FITNESS & MOVEMENT CENTER



TENANT LOUNGE & GAMING

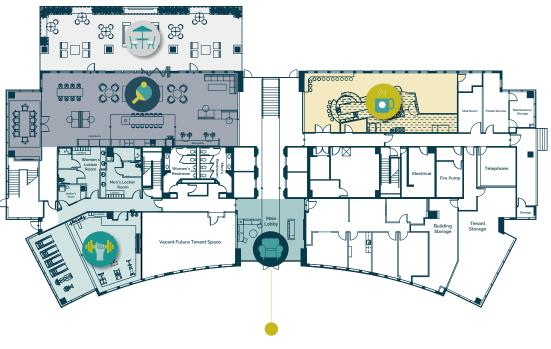


CAFÉ MODERNIZATION



ADDITIONAL OUTDOOR SEATING

FIRST FLOOR PLAN VISUALIZATION





PRIMARY BUILDING ENTRANCE

ON-SITE AMENITIES

- Parkway Café
- Security
- Covered Parking
- Conference Facility
- Car Detailing
- Fitness & Movement Center
- Mother's Room

- Tenant Lounge & Gaming
- Courtyard Foodtruck Rotation
- Outdoor Seating
- Move-In Ready Spec Suites
- Sundries Shop
- On-Site Property Management
- EV Charging Stations











In-Town Convenience, Workplace Serenity

Parkway exists at the intersection of prime, in-town access and urban serenity. Conveniently located with access to choice area amenities across Franklin Gateway, Marietta Square and The Battery's thriving offering, Parkway tenants enjoy the local fare, lodging and attractions with connected onsite green space.

FRANKLIN GATEWAY & COBB PARKWAY

JERUSALEM BAKERY & GRILL

TWO ON-SITE

BREAKFAST

& LUNCH

CAFÉS SERVING

WindyHill Road

Roswell Street

SOUTH CODS

PARKWAY

75

ROTATING

FOOD

TRUCK

OPTIONS

MARIETTA

SQUARE





FRANKLIN

GATEWAY

COBB PARKWAY

ATLANTA UNITED TRAINING FACILITIES

Delk Road

THE BATTERY

TRUIST PARK

259

285



BREWING COMPANY -,



THE BATTERY ATLANTA / TRUIST PARK













MARIETTA SQUARE / DOWNTOWN MARIETTA

SILLA Du TORO

TAPAS + DRINKS

SOCIAL

HOUSE











NEARBY LANDMARK DESTINATIONS






KENNESAW STATE UNIVERSITY & LIFE UNIVERSITY



THE BATTERY ATLANTA / TRUIST PARK

Availabilities

Ranging from 1,258 RSF to 21,272 RSF full floor opportunities. Contiguous space available from 41,000 RSF to 53,000 RSF.



MOVE-IN READY SPEC SUITES AVAILABLE

For leasing information, please contact:

Jim Caswell, Partner jim@normandy-partners.com 404.301.7000

JB Gay, Partner jb@normandy-partners.com 404.301.7000



AN INVESTMENT OF



THE SIMPSON ORGANIZATION

OfficeAtParkway.com